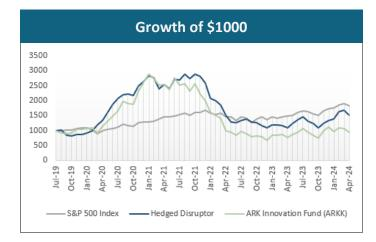


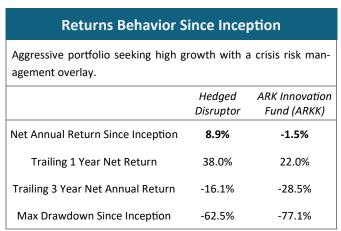


The Hedged Disruptor strategy focuses on companies that truly disrupt their respective industries through innovation. Selections are made by tracking earnings growth and earnings estimate revisions. Under market crisis conditions as signaled by TCM's proprietary Volatility Dashboard, the Strategy may gain long volatility exposure via VIX ETPs seeking to mitigate losses.

Net Monthly Returns														
	Jan	Feb	Mar	Apr	May	Jun	Jul	Aug	Sep	Oct	Nov	Dec	Year	ARKK
2024	3.0%	18.5%	2.3%	-10.1%									12.2%	-17.0%
2023	8.5%	0.1%	-1.3%	-7.2%	12.7%	10.2%	7.9%	-9.4%	-7.0%	-10.7%	14.0%	7.0%	22.3%	69.0%
2022	-20.0%	-3.6%	-6.8%	-18.6%	-15.2%	-2.6%	6.3%	3.6%	-7.4%	-1.5%	-7.7%	-6.0%	-57.9%	-67.0%
2021	7.4%	-2.2%	-13.9%	6.3%	-5.4%	13.1%	-1.0%	7.7%	-5.1%	5.1%	-2.2%	-8.1%	-1.8%	-23.4%
2020	7.4%	8.4%	19.0%	11.2%	21.9%	16.6%	10.7%	5.8%	0.9%	-2.4%	15.2%	5.7%	207.5%	152.7%
2019								0.4%	-15.7%	-3.3%	7.1%	-2.2%	-14.2%	3.7%

Hedged Disruptor returns net of all expenses and 2% annual management fee.

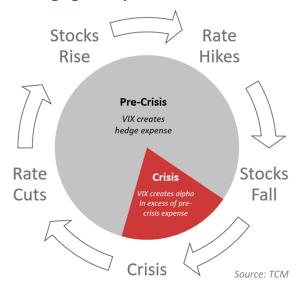




## **Strategy Objectives**

- Aggressive Growth: Above-market risk and return
- Crisis Protection: Seek to provide uncorrelated returns during market crisis conditions

## **Crisis Hedging Concept**



# **Hedged Disruptor**



#### Who We Are

Thompson Capital Management is a specialist asset management firm delivering proprietary dynamic risk management to benefit investor portfolios. We are volatility experts who seek to provide investors with uncorrelated returns and protection during downturns and bouts of irrational market behavior, and upside participation in calm conditions.

Each of our unique investment strategies starts by viewing markets and opportunities through the lens of volatility. Our Volatility Dashboard and VIX Loops thesis guide our interpretation of market data and the volatility environment, past, present and future. Advisors can use our strategies and expertise to construct more durable and efficient portfolios to help clients stay on course to achieve their goals.

### **Portfolio Management Team**

Michael A. Thompson, CFA



BS in Economics, University of Illinois at Urbana/Champaign

Leading the investment function and overseeing all strategies as CIO and portfolio manager, Mike has over 23 years of experience constructing and managing portfolios with a focus on volatility and risk management strat-

egies. Early in his career, his work included portfolio management roles at The Northern Trust, William Blair and Premier Asset Management LLC, a \$500M investment advisor spun out of Northern Trust. Mike later provided derivatives modeling expertise to a start-up derivatives exchange in Chicago before being recruited by a family office where he co-developed a VIX trading strategy that began trading on a proprietary basis using VIX ETPs in October 2011. In 2013, Mike began trading the strategy directly in the futures market for the proprietary trading desk of ED&F Man Ltd and as a Commodity Trading Advisor, first as a principal of Advocate Asset Management LLC and subsequently for Typhon Capital Management LLC. Mike finally reconnected with his RIA roots in 2015 in his role as Chief Investment Officer at Kaizen Advisory LLC, where he helped to launch the securities products currently managed by TCM. Mike is a member of the CFA Society of Chicago.

D. Matthew Thompson, CFA



BS in Economics, University of Illinois at Urbana/Champaign

As Director of Research, Matt oversees TCM's Volatility Dashboard and acts as coportfolio manager on TCM's strategies. Matt has over 20 years of capital markets and investing experience, focusing on futures trading with an emphasis on VIX-

related exchange-traded products. Matt's perspective and insights on risk, the VIX and the broader volatility ecosystem are sought after by peers and members of the financial press alike, with frequent contributions to articles in Barron's, the Wall Street Journal and Reuters. After his foundational experience at Northern Trust, Matt served in an analyst role at Envestnet before joining forces with his brother Mike as the head of operations at Premier Asset Management LLC, a \$500M RIA in Chicago IL. Subsequently, Matt served in business development and financial modeling roles for a Chicago-based start-up derivatives exchange before being recruited to a family office in 2008 where he co-developed TCM's Volatility Dashboard during the Financial Crisis. In 2013, Matt began trading the strategy directly in the futures market for the proprietary trading desk of ED&F Man Ltd and as a Commodity Trading Advisor, first as a principal of Advocate Asset Management LLC and subsequently for Typhon Capital Management LLC. Matt finally reconnected with his RIA roots in 2015 in his role as Chief Investment Officer at Kaizen Advisory LLC, where he helped to launch the securities products currently managed by TCM. Matt is a member of the CFA Society of Chicago.

#### **Glossary**

**CBOE Volatility Index® (VIX®)** is a key measure of market expectations of near-term volatility conveyed by S&P 500 stock index option prices and has been considered by many to be a premier barometer of investor sentiment and market volatility.

**S&P 500 Index** is an unmanaged index generally considered representative of the US stock market . Total return includes the reinvestment of dividends and capital gains, if any.

**Up / Down Capture** is used to evaluate how a strategy has performed relative to an index during periods when that index has risen / fallen. The ratio is calculated by dividing the manager's returns by the returns of the index during the up / down market

Readers are advised that all information is issued solely for informational purposes. RISK DISCLOSURES: ALL INVESTMENTS INVOLVE THE RISK OF POTENTIAL INVESTMENT LOSSES AS WELL AS THE POTENTIAL FOR INVESTMENT GAINS. PRIOR PERFORMANCE IS NO GUARANTEE OF FUTURE RESULTS AND THERE CAN BE NO ASSURANCE, AND CLIENTS SHOULD NOT ASSUME, THAT FUTURE PERFORMANCE WILL BE COMPARABLE TO PAST PERFORMANCE. If an investor's account is managed or controlled by a third-party investment manager, program, and/or platform and it does not implement or replicate the signals provided by TCM on a timely basis, the performance results will differ from those shown. Performance for the latest month shown is an estimate and may be revised the following month or subsequent to an independent review and attestation. Performance results are presented in U.S. dollars and are net of trading expenses and reflect the reinvestment of dividends and capital gains. Actual fees may vary based on, among other factors, account size and custodial relationship. Exchange Traded Funds involve risk including possible loss of principal. An investor should consider the Fund's investment objective, risks, charges and expense carefully before investing. This and other information is contained in each Fund's prospectus. Please review the prospectus before investing.